CENTER for PUBLIC POLICY PRIORITIES

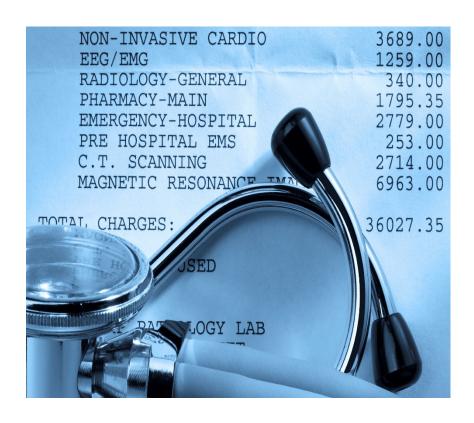
Charge #2: Surprise medical billing and network adequacy

House Insurance Committee

Stacey Pogue
Senior Policy Analyst
Center for Public Policy Priorities
pogue@cppp.org

June 1, 2016

Surprise Medical Billing in Emergencies



Scope of the problem

- Nearly 7 in 10 of individuals with unaffordable out-ofnetwork bills did not know the provider was not in their plan's network, at the time they received care [Kaiser Family Foundation <u>survey</u>].
- Over a two-year period, 33% of privately insured Texans received a bill where the plan paid much less than expected or nothing, including Texans who:
 - got a bill from a doctor they did not expect to get a bill from (35%) and/or;
 - were charged at an out-of-network rate when they thought the provider was in-network (20%) [2015 Texas Resident Survey, Consumer Reports National Research Center]
- Complaints to TDI about balance billing have increased 10-fold from 2012-2015.

Common scenarios for surprise billing from out-of-network care

Emergencies

Out-of-network care at in-network facilities

- Scheduled procedures
- Post-stabilization care



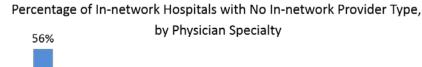
Consumers may also be balance billed if they make informed, voluntary use of out-of-network providers, but this does not constitute surprise billing

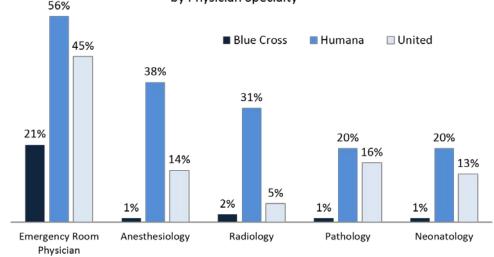
Why focus on emergency care?

In an emergency, patients can't pick their doctors or control which facility the ambulance goes to. They need to get to the closest emergency room.



Many In-network ERs Have No In-network ER doctors





CPPP analysis of data supplied by Texas' three largest health and accident insurers by market share. CPPP, "Surprise Medical Bills Take Advantage of Texans," September 15, 2014, http://forabettertexas.org/images/HC 2014 09 PP BalanceBilling.pdf.

Protecting Texans from surprise emergency medical bills

- Texans should be protected from surprise bills from emergencies. Texans should be responsible for their deductibles and copayments, but not for unexpected charges beyond those amounts
- Texans recovering from emergencies should not have to jump over bureaucratic hurdles to address unexpected charges
- Providers and insurers should continue to use Texas' existing mediation process to reach a fair price
- All Texans with state-regulated insurance should be protected from surprise emergency medical bills, with no loopholes



Photo courtesy of AARP

Who is left out after an emergency today in Texas?

Patients are locked out if the closest emergency room was in an out-of-network hospital or a free-standing ER.

• Caitlin in Austin tried an urgent care clinic but was sent to the closest ER, which was out-of-network. She got a surprise bill for \$12,300 following a CT scan, blood tests, fluids, and treatment for a reaction to medication

Patients are locked out if their bill is less than \$500, even if they receive several surprise medical bills that add up to more than \$500.

- Matt in Austin took his daughter to the ER when she was having trouble breathing. The hospital was innetwork, but they received a \$450 surprise bill from the out-of-network ER doctor.
- Sonya in Grapevine got a \$348 surprise bill from and out-of-network ER doctor at an in-network ER.

Bills are ineligible for mediation if from a provider other than a radiologist, anesthesiologist, pathologist, emergency department physician, neonatologist, and assistant surgeon

• Terry in Richardson got a \$992 surprise bill from ground ambulance in an emergency. The ambulance provider would not negotiate and turned the bill over to collections, hurting Terry's credit.

Burdensome requirements in Texas keep ER patients from benefiting from mediation

Burdens placed on patients:

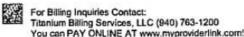
- Must know you have a balance bill (not easy).
 Can you tell that the bill at the right is a balance bill?
- Must be aware of and understand mediation
- Must decode your bill to see if it is eligible
- Must fill out paperwork
- Must attend a pre-mediation teleconference


These burdens become barriers when:

- Patients are recovering from medical emergencies like strokes and heart attacks
- Patients receive many different bills after an ER trip

Limited use of mediation (2,150 requests in 7 years) may reflect unreasonable burdens placed on patients









Check if your biting information has changed. Provide updata(s) above or on the reverse side.

Please detach and return top portion with payment

You can now pay your bill ONLINE by echeck or credit card! Visit www.myproviderlink.com. If you need assistance with the online bill pay service, please contact our office and we would be happy to help!

Messages

- ***BCBS PAT:ENTS*** New Discount Payment Options are available to patients covered by BLUECROSS BLUESHIELD.
 Please call today for details!
- You can also select to recieve ELECTRONIC STATEMENTS on www.myproviderlink.com or simply call our office today!
- ""This statement may not reflect your final charges.""

Statement Detail		Statement Date 3/19/2016				Account No KINBR020		
Date	Name	Description	Charge	Paid by Insurance	Deductible	Paid by Guarantor	Adjustments	Remainder
01/02/16 01/02/16	-	ER VISIT E&M HIGH LEVEL CG-ROUTINE 12 LEAD; INTRPT & REPRT	919.00 39.00	Contract of the contract of th				738.16 39.00
	1	1 1						

Account	Previous New Balance Charges		Payments & Credits	Adjustments	
Schillery		958,00	-180.84	02.0	



What do other states do?

- At least 10 states protect patients from surprise bills in emergencies (FL, IL, NY, CT, MD, NJ, CA, DE, PA, and CO)
- 3 of these states allow insurers and providers to work directly through dispute resolution to reach a price. (FL, IL, NY)
- 7 of these states extend bill protections to nonemergency surprise bills (FL, IL, NY, CT, MD, NJ, and CO)



FL and NY laws

Florida

- Protects patients from balance bills in emergencies and out-of-network care at an innetwork hospital
- Patients responsible for in-network deductibles/copays
- Insurers and providers have access to dispute resolution process to determine payment rate
- Incentive for reasonable final offers before dispute resolution
- Hospital disclosure of in-network health plans
- Bill signed April 2016
- Support from consumers, insurers, and many medical groups

New York

- Protects patients from balance bills in emergencies and out-of-network care at an innetwork facilities
- Patients responsible for in-network deductibles/copays
- Insurers and providers have access to dispute resolution process to determine payment rate
- Incentive for reasonable initial bills/payments, and loser pays for dispute resolution
- Increased disclosure from all parties
- Took effect March 31, 2015
- General support from range of stakeholders

Initial results from New York

Of surprise bill dispute resolution requests filed from April 1, 2015 – February 29, 2016:

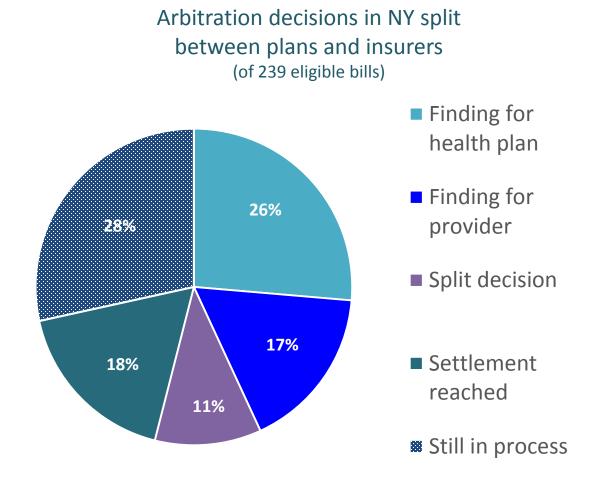
- 239 eligible requests filed
- 171 decisions rendered
- Findings split between doctors and insurers

Amounts of final resolutions when decided for provider or health plan:

< \$500: 15 cases</p>

• \$500 - \$1K: 37 cases

• \$1,000+: 52 cases



Network Transparency and Adequacy

Network adequacy key points

- Many areas of the state where most or all Marketplace networks are "narrow"
- Network size is used as a proxy for access, but may not always be a good one
- Meaningful access and quality matter more, but are harder to measure
- Marketplace shoppers, on average, are willing to trade network breadth to get lower premiums
- Nationwide, most Marketplace enrollees report satisfaction with networks
- Robust monitoring and oversight is essential
- More network transparency on the horizon, but more work is needed

Can consumers get the right care, in a timely manner, without having to travel unreasonably far?

Essential network adequacy components

Minimum quantitative time and distance standards:

- Regulatory floor needed. Even the narrowest networks must be adequate
- Texas' minimum standards are spare.
- Waivers may be appropriate in some circumstances other than primary and emergency care.

Rigorous oversight:

- Ongoing oversight is essential
- Regulators need good data on the network, changes to the network, local market of providers, use of out-of-network services, and consumer experiences trying to get care
- Sufficient regulatory capacity needed for meaningful oversight

Transparency and informed choices:

- Consumers should be provided with the information and tools needed to make informed choices:
 - Network breadth (improvements slated for 2017)
 - Quality and access measures for the network/plan
 - Provider directories that are complete and accurate
 - Access to waivers, network reports, access plan

Additional Information on Surprise Billing and Network Adequacy

State Protections from Surprise Medical Bills in PPOs

State	In Emergencies			Non-emergency	
	Surprise bills banned	Consumers pay only deductibles, copayments, and coinsurance as if care was in-network	Insurers and providers work <i>directly</i> through dispute resolution to reach a fair price	Billing protections extended to non-ER care, where consumer gets out-of- network care involuntarily	
Florida	x	х	х	х	
Illinois	x	х	X	х	
New York	x	x	X	х	
Connecticut	x	X		х	
Maryland	x	x		X	
New Jersey	x	x		X	
California	x	x			
Delaware	x	x			
Pennslyvania	x	X			
Colorado		X		х	
Texas	No	No. Consumers subject to surprise bills on top of cost sharing. Not held harmless from surprise bill even if mediation-eligible	No, mediation not directly between parties in dispute. Consumers must initiate mediation and participate in part of the process. Mediation not available for all surprise emergency bills	outside of ER but limited to bills from some providers at certain facilities and over \$500	
Sama stata protes	tions are only available	for care at in notwork	facilities or from certain f	acility based physicians	

Some state protections are only available for care at in-network facilities or from certain facility-based physicians

Sources:

Kaiser Family Foundation, "State Restrictions Against Providers Balance Billing Managed Care Enrollees," March 2013

Consumers in All Areas of the State have Requested Mediation

Cities with most balance billing mediation requests

City	Consumers requesting mediation
AUSTIN	136
DALLAS	135
PLANO	84
HOUSTON	81
LUFKIN	77
FORT WORTH	48
FRISCO	40
MCKINNEY	33
EL PASO	32
CARROLLTON	27
ALLEN	26
IRVING	25
RICHARDSON	23
SAN ANTONIO	23
DENTON	22
ARLINGTON	21
GARLAND	20
LEWISVILLE	19
SAN MARCOS	19
NACOGDOCHES	18
THE COLONY	18

Map shows city of the requesting patient Total of 2,148 requests over 7 years, 2009-2015 San Antonio Data from Texas Department of Insurance, analysis by Center for Public Policy Priorities Map tiles by Stamen Design, under CC BY 3.0. Data by OpenStreetMap, under ODbL., CartoDB attribution

Network adequacy

What is network adequacy?

- To be adequate, a health plan's network must provide consumers with the right care, at the right time, without having to travel unreasonably far
- It's also important that consumers be able to obtain care through their network in a language they can understand

Why is network adequacy important?

• In most health plans, patients who want to avoid extra fees besides the standard deductible, copayment, or coinsurance must see the providers in that plan's network. But if the network is not adequate, patients will end up either forgoing care or paying more money to see doctors outside of the network to get needed care.

Why is examining network adequacy important right now?

- Health coverage alone does not guarantee access to timely, affordable, high-quality care. The network adequacy problems that consumers have always faced (long before the passage of the Affordable Care Act) —such as finding the right health care providers in their plan's network or obtaining accurate information about which providers are in their network—remain.
- "Narrow network" plans have increased, especially in the Health Insurance Marketplace, as insurers compete on price and work to keep premiums down

Can consumers get the right care, in a timely manner, without having to travel unreasonably far?

Essential elements of an adequate network

The right care

- An adequate network includes providers that can address all of patients' health care needs and deliver all of the services that the plan covers in its benefits package. It must have the right balance of primary care providers, specialists, and quality medical facilities such as hospitals, labs, and clinics. And it must have them in sufficient number relative to the number of enrollees in the plan.
- Enrollees with specific medical needs should be able to see the type of provider best-suited for their condition, whether that provider is a certain type of specialist or a non-physician provider.
- Plans should also consider information about the quality of providers and facilities when forming their networks. Composition, size, and quality matter.

Care at the right time

To be adequate, a network must enable enrollees to receive care in a timely manner based on their medical needs. For example, patients with emergent health care needs should be able to see a provider right away, and patients who are referred to a specialist within a given timeframe should not struggle to get an appointment. Thus it's important that networks not only have the right providers, but also enough of them to meet patient needs for timely care.

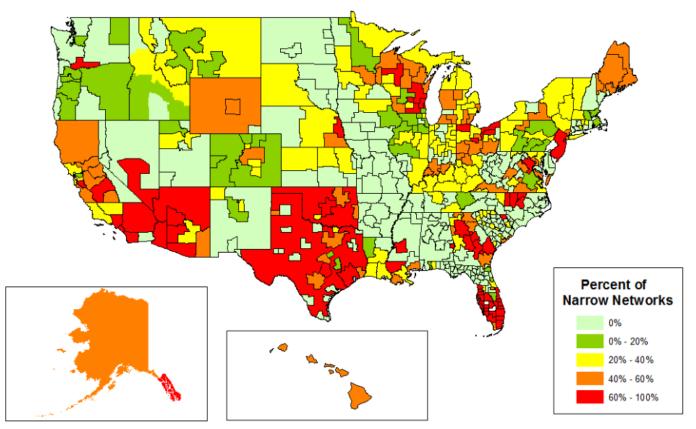
Geographic accessibility

Health plan enrollees should be able to see providers and facilities without having to travel unreasonably far. Sufficient numbers of providers and facilities should be located in or within a reasonable distance from enrollee communities to meet needs for timely, quality care. In communities where large portions of the population rely on public transportation, many innetwork providers and facilities should be accessible that way.



A look at Marketplace physician networks

Percent of Narrow Physician Networks in 2014 "Silver" Level Plans by Marketplace Rating Area

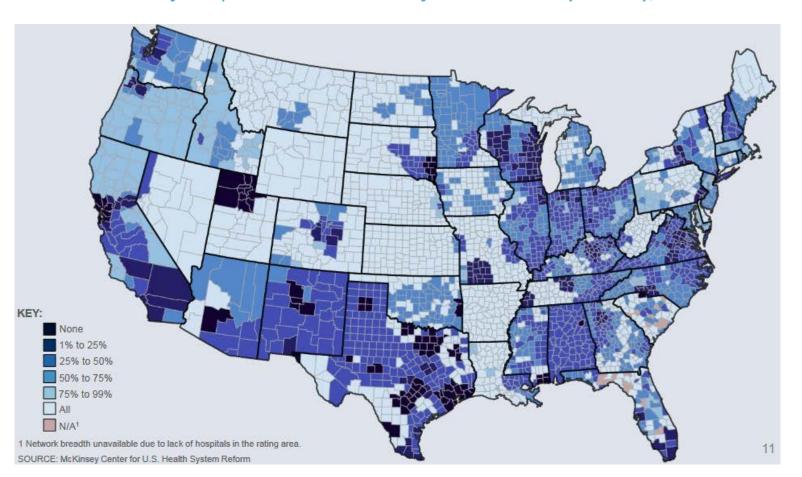


"T-shirt Size" Networks in Marketplace	Texas	73% of Texas
X-small	45%	Marketplac networks
Small	27%	are narrow compared t
Medium	9%	41% nationwide
Large	0%	
X-large	18%	

State Variation in Narrow Networks on the ACA Marketplaces, Leonard Davis Institute of Health Economics and Robert Wood Johnson Foundation, August 2015, http://ldi.upenn.edu/sites/default/files/rte/state-narrow-networks.pdf. Network size based on the fraction of physicians participating in each rating area. "T-shirt size" categories are x-small (less than 10%); small (10-25%); medium (25-40%); large (40-60%); and x-large (more than 60%). "Narrow" includes both x-small and small networks, with under 25% of available providers participating.

A look at Marketplace hospital networks

Percent of Hospital Networks Classified as Broad by County, 2016



- Texas and Utah saw the largest drop in 2016 in the proportion of broad networks
- Nationwide, broad network silver plans cost 22% more than narrowed network plans with same carrier and plan type

A look at Marketplace hospital networks

Most Regionally Ranked Hospitals Stay In-Network with Some TX Marketplace Plans in 2016, But Participation Declines

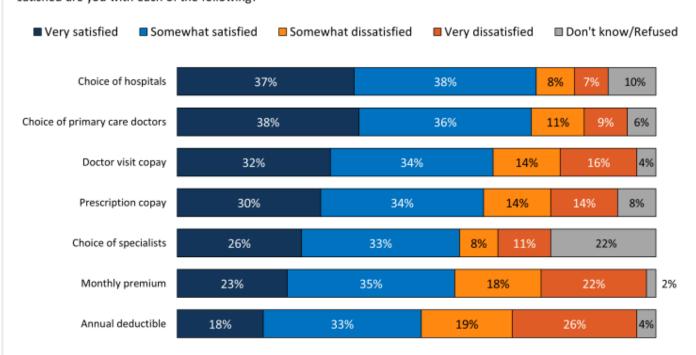
Hospitals (from list of "Best Regional Hospitals" by U.S. News and World Report)	Region	# of Marketplace networks in which hospital participates		Change in # of networks	
		2015	2016	HETWOIKS	
Baylor University Medical Center	DFW	4	2	-2	
Doctors Hospital at Renaissance	McAllen/Edinburg	6	4	-2	
Edinburg Regional Medical Center	McAllen/Edinburg	2	2	Same	
Houston Methodist Hospital	Houston	3	0	-3	
Methodist Stone Oak Hospital	San Antonio	4	2	-2	
Seton Medical Center	Austin	4	3	-1	
St. David's Medical Center	Austin	5	2	-3	
University Health System	San Antonio	4	1	-3	
UT Southwestern University Hospital	DFW	1	0	-1	
Memorial Herman	Houston	4	2	-2	

- 8 of 10 regionally ranked hospitals are in-network with at least one Marketplace insurer in 2016
- Plan choices narrowed for consumers loyal to a specific hospital
- Number of TX
 Marketplace networks
 cut in half, from 37 in
 2015 to 18 in 2016

Marketplace consumers generally satisfied with networks

Most Marketplace Enrollees Satisfied With Plans

AMONG NON-GROUP ENROLLEES WITH MARKETPLACE PLANS: Thinking about your current health insurance plan, how satisfied are you with each of the following?



SOURCE: Kaiser Family Foundation Survey of Non-Group Health Insurance Enrollees, Wave 3 (conducted Feb. 9-Mar. 26, 2016)



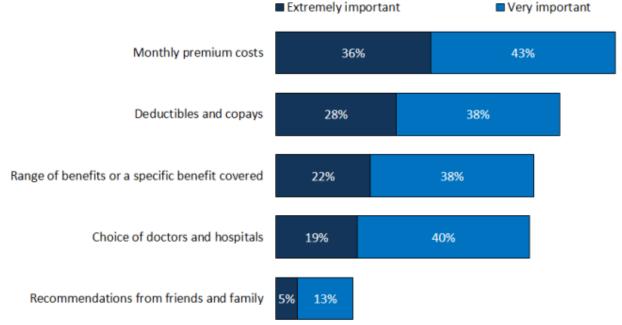
Nationally, Marketplace most enrollees report satisfaction with their plan's network:

- 75% satisfied with choice of hospitals
- 74% satisfied with choice of primary care doctors
- 59% satisfied with choice of specialists

Individual market consumers more focused on costs than networks

Costs More Important Than Other Factors In Plan Choice

AMONG NON-GROUP ENROLLEES WITH ACA-COMPLIANT PLANS: Percent who say each was an "extremely" or "very" important factor in choosing their current health plan:



SOURCE: Kaiser Family Foundation Survey of Non-Group Health Insurance Enrollees, Wave 3 (conducted Feb. 9-Mar. 26, 2016)



- Nationally, 79% of consumers say premium costs are very important
- Nationally, 59% of consumers say networks are very important

Americans newly insured through the Marketplace or Medicaid report access similar to all insured

Three of Five Adults with Medicaid or Marketplace Coverage Who Tried to Find a New Primary Care Doctor Found It Very or Somewhat Easy to Do So and More Than Half Waited Two Weeks or Less to See Them



Percent of adults ages 19–64 who are currently enrolled in marketplace coverage or have had Medicaid for less than three years and tried to find a primary care doctor or general doctor since getting new coverage*

Source: The Commonwealth Fund Affordable Care Act Tracking Survey, Feb.-April 2016.

Access to primary care doctors nationally is similar is to that for all insured adults:

- 58% of Marketplace or new Medicaid adult enrollees say finding a PCP was very or somewhat easy
- 57% of insured adults overall say finding a PCP was very or somewhat easy

Wait times for specialist appointments is similar is to that for all insured adults:

- 38% of Marketplace or new Medicaid adult enrollees got an appointment within 1 week
- 42% of insured adults overall got an appointment within 1 week

^{* 25%} of adults ages 19 to 64 who are currently enrolled in marketplace coverage or with Medicaid for less than three years tried to find a primary care or general doctor. Among those who found a primary care doctor.

We believe in a Texas

that offers everyone the chance to compete and succeed in life.

We envision a Texas

where everyone is healthy, well-educated, and financially secure.

Center for Public Policy Priorities

@CPPP_TX